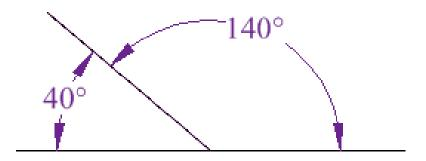
Supplementary/Complementary Angles

Supplementary Angles

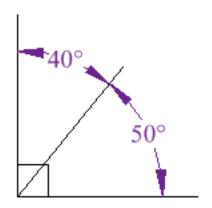


These two angles (140° and 40°) are Supplementary Angles, because they add up to 180° $\,$




http://www.mathopenref.com/anglesupplementary.html

Complementary Angles



These two angles (40° and 50°) are complementary angles because they add up to 90°

http://www.mathopenref.com/anglecomplementary.html



https://prezi.com/zkg17qv0qx6c/copy-of-complementary-supplementary-angles/